

bexact | bariatric | support | specialty | heavy duty | aids | visitor |







^bExact.

Designed and manufactured in Australia, we are delighted to introduce you to ^bExact as the only chair that truly knows you!


So simple and quick to adjust, ^bExact responds to your size and shape with a perfect fit.

If your chair happens to be shared with a co-worker, then in a matter of moments it can be readjusted to suit them in the same way.

Think of how much more comfortable you will feel with a back that supports the contours of your own shape, and how energised you'll be at the end of each day by sitting in a chair that follows your every movement?

It is so precise in its level of personal recognition, that it's actually Exact...

...how exciting is that!



THE ONLY CHAIR TO SUIT 95% OF EVERYONE

ABOUT THE RANGE

Our product range focuses on workplace health and safety, rehabilitation and everyday ergonomics



pbhealthcare.com.au

W E L L N E S S

^bExact Prestige Ergo



Low / High / Extra High

Seat Customisation

Research shows that a poorly designed seat - including some with dual density foams - may

have inferior pressure-distribution patterns and ultimately increase disc pressure in the lumbar and coccyx areas coursing unhealthy long term effects.

Our unique range of pelvic and posture support seat technology now use an amazing gel and visco foam, providing 100% support as the seat draws heat away from the user, and softens / molds itself to the precise shape of the person in the chair.

3 Lever Ergo Mech

- A) Seat Height Control
- B) Seat Tilt
- C) Back Angle
- D) Seat Slide Control







Width: 480mm Depth: 440mm

MEDIUM Width: 500mm Depth: 460mm



Width: 520mm Depth: 480mm



pbhealthcare.com.au

" Life is too short to remain unnoticed.

SALVADOR DALI

ortsa assisted technic

pbhealthcarecom.au

bEXACTS

flexi Bariatric 250 and 300

The flexi Bariatric 250 & 300 chair has been specifically designed to cater to the heaviest of payloads featuring increased weight capacities, a unique twin gas operation mechanism, heavy duty supports and wider seat and back widths.

flexi Bariatric offers the full flexi 'Pre-Adjusted' Back Support System, on a strengthened chair and the exclusive Hygroflex foam that provides excellent support and weight distribution.

The flexi Bariatric can provide confidence when performing everyday tasks, as well as maintaining more independence, in and around the house or office environment.

Back Dimensions

Bariatric 300 - H 610mm x W 630mm Bariatric Elite 250 - H 610mm x W 420mm Bariatric Plush 250 - H 610mm x W 500mm

Seat Sizes

Bariatric 300 - W 900mm x D 520mm Bariatric 250 - W 700mm x D 520mm

Weight Rating

Bariatric 300 - 300Kgs Bariatric 250 - 250Kgs

Warranty

5 Years – 8 hour usage per day, 5 days per week 3 Years – 24/7 Extended Usage

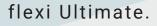


300 / 250 Elite / 250 Plush





THE FIEXI **ULTIMATE** BACK SUPPORT



Utilising the 100% Australian-Made flexi Back System. The flexi Ultimate is a dynamic & flexible support which moves as you move.

The 'Air-Lumbar' adjustment can be set to a precise level of support that can be changed easily & often.

PREVENT MAINTAIN GOOD POSTURE

Most back related injuries can be prevented. The Ultimate back support encourages good posture, which is a key to prevention.

SUPPORT IMPROVE BACK SUPPORT

Whilst in use, the Ultimate will provide constant back support as you perform everyday tasks.

RELIEVE AID PAIN RELIEF

Don't suffer in pain, the Ultimate can aid in pain relief as your body heals from within.

IMPROVE IMPROVED SLEEP

With a reduction in pain, the Ultimate promotes better sleep which can improve concentration and productivity throughout the day.



| HIGH BACK FLEXI ULTIMATE | | LOW BACK FLEXI ULTIMATE | |
|--------------------------|-------|-------------------------|-------|
| WIDTH | 400MM | WIDTH | 400MM |
| HEIGHT | 610MM | HEIGHT | 510MM |

THE ULTIMATE Portable and can be used in the car, at home, travel & hospitality.



pb health

pbhealthcare.com.au



Alter Small Statured

The Small Statured Alter Chair can be built to any specification to suit the client. Our staff are able to perform an assessment where various specifications are noted to build an optimal and functional chair.

Key measurements include popliteal length, thigh length, hip width, torso length, which result in a product tailor-made to suit each individual.

Seat Modifications

Minimum and Maximum cut down allowance:

Width Range: 320mm - 490mm Depth Range: 320mm - 450mm

Seat Height Ranges

Gas Lift 80/17: 390mm - 460mm Gas Lift 100/17: 430mm - 560mm

Back Dimensions High Back - H 370mm x W 380mm

actsa assistive technology suppliers aus

Weight Rating 100 Kgs

Warranty 5 Years - 8 hour usage per day, 5 days per week







Axis Perching Stool

The Axis Stool is designed for all Sit-Stand working environments.

- Offices
- Research Labs
- Industrial
- Hot desking and Unassigned Seating

Axis has been developed to ensure that you can maintain optimum posture whether sitting, standing or perching, and as such – is a perfect accompaniment to any standard task chair giving users a choice of two types of seat at their workstation.

Axis reacts to each subtle movement of the body and realigns itself wherever the user wishes to be.

Axis is ideal for any mode of working in the modern workplace, including tablets, laptops, fixed PC's, draft-height surfaces, reception areas and laboratories.

Axis is both light and portable, making it ideal for use in Agile working environments where users of varying heights and weight choose to operate in different locations.

Saddle Stools

The PU Saddle Stool is widely suited for many different working environments ranging from auto mechanics, clean rooms, laboratories or hairdressing salons, to other areas where dust and grease are prevalent.

Designed and development in Australia, the Ergo Saddle is available in both a Standard and Slimline design and can be purchased with or without a Backrest.



Ergo Saddle With Backrest



pbhealthcare.com.au











pb health

SPECIFICATIONS

| Seat Width: | 450mm |
|-----------------------------|---------------|
| Seat Depth: | 450mm |
| Seat Height: | 480mm |
| Back Height: Floor to top = | 945mm |
| Seat to top = | 500mm |
| Arm length: | 335mm |
| Width between arms: | 485mm |
| Footprint: | 600mm x 680mm |
| | |



SLIDE N' DINE



WEIGHT RATING

125KG

WARRANTY

3 YEARS

Warranty based on 8 hour usage per day, 5 days per week

pbhealthcare.com.au

P.O. Box 557 Pascoe Vale 3044 Showroom by appointment only – located at Knoxfield VIC Please contact 03 9353 0500 to arrange a showroom meeting.

FEATURES

- Mobile Dining Chair with dual controls for User or Carer
- Locking Castors ensure chair remains in a secure and safe location
- Release Control requires minimal strength to adjust allowing chair to free-wheel to new location
- · Suitable for extended seating
- Lift-up arms for side entry/exit
- Australian designed and manufactured



Ruby Single, 2 and 3 Seater

The Ruby is a lounge chair catered to:

- Offices
- Break-out Rooms
- Foyers
- Reception

Available in your choice of upholstery.



Ruby 3 Seater

Sapphire Plus

The Sapphire Plus is a wide bodied visitor lounge catered to:

- Offices
- Break-out Rooms
- Foyers
- Reception

Available in your choice of upholstery.



101 Ward Chair

- Ergonomic 3 Lever Action Chair.
- Medium/Highback
- Multiple User Chair, 24/7
- Weight Allowance 130kg
- Chrome Base, Chrome Gas Lift and Hooded Chrome Castors, (Shows spillages, easy clean)
- Special Castors for Vinyl Floors
- Available As A Drafting Chair.
- Fire Retardant Foam
- Adjustable Arms Available



atsa assistive technology suppliers



Bariatric Visitor

Designed specifically in Australia with components and structural integrity to carry a weight load of up to 300kgs, it can be upholstered in an array of different fabric options.

The Bariatric Visitor comes standard with padded arms for comfort, and a sloped feature to the seat enabling the user feel cradled and secure while seated.

| WEIGHT RATING | 300KGS |
|---------------|---------|
| WARRANTY | 3 YEARS |

Bariatric Visitor 500

Designed specifically in Australia with components and structural integrity to carry a weight load of up to 250kgs, it can be upholstered in an array of different fabric options.

FEATURES

- Steel Tube Frame
- Powdercoat or Chrome Finish
- Fixed Arms with Rubber Pads
- Curved Seat



| WEIGHT RATING | 250KGS |
|---------------|---------|
| WARRANTY | 3 YEARS |

🕀 pbhealthcare.com.au

P.O. Box 557 Pascoe Vale 3044 Showroom by appointment only – located at Knoxfield VIC Please contact 03 9353 0500 to arrange a showroom meeting.

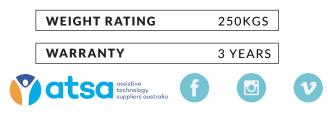
Bariatric Visitor 600

The Bariatric Visitor 600 comes standard with padded arms for comfort, and a sloped feature to the seat enabling the user feel cradled and secure while seated.

FEATURES

- Steel Tube Frame
- Powdercoat or Chrome Finish
- Fixed Arms with Rubber Pads
- Curved Seat









scan for instructional videos of your chair.



pbhealthcare.com.au P.O. Box 557 Pascoe Vale 3044 Showroom by appointment only - located at Knoxfield VIC Please contact 03 9353 0500 to arrange a showroom meeting. atsa assistive technology suppliers australia



V